Capital Club

MEMBERSHIP DEMOGRAPHICS

SENIORITY



CEO

Managing Director

Managing Partner





Founder



Partner

5% Ambassador Consul



 3%


 CFO, CHRO,
 Government

 , CRO,
 Official

 & COON
 Official



AVERAGE YEARS OF MEMBERSHIP PER MEMBER - 6

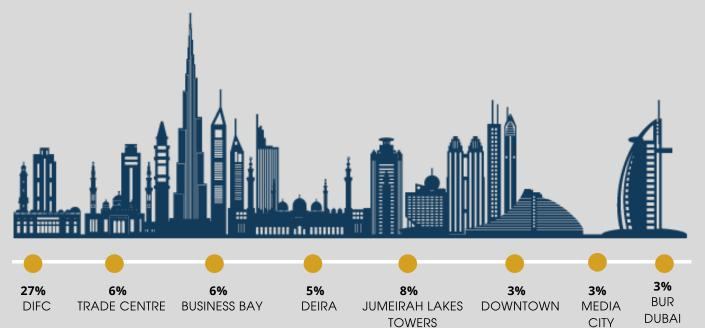


MEMBER NATIONALITY

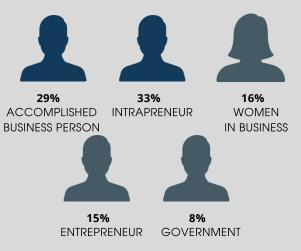




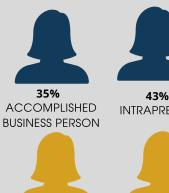
MEMBER OFFICE AREA WITHIN DUBAI



MEMBER SEGMENT



WOMEN IN BUSINESS



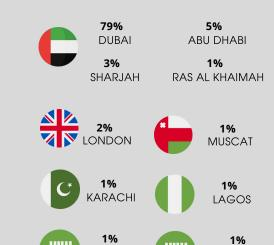
16%

39.6%



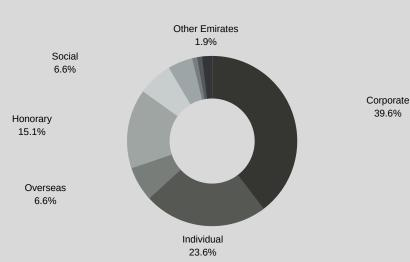
6% GOVERNMENT **ENTREPRENEUR**

MEMBER CITY RESIDENCY OF



RIYADH

MEMBERS BASED ON MEMBERSHIP CATEGORY



JEDDAH